

## FLAG FOOTBALL T&T (AGES 7-12) ACTIVITY REFENCE GUIDE




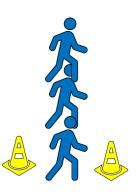
## QB 2-Ball Drill


Purpose: Hand-Off, Route Running, Rushing, Catching, Throwing

**Equipment:** Cones, Agility Ladder, Footballs

Set Up: As shown below:







## **Execution:**

- Assign 1-player to be the QB and give that player 2-Footballs
- Have half the remaining players line-up in the WR Line, and the other half in the Running Back Line.
- QB calls our a Route (see below for options), and then calls down, set, hut
- On Hut:
  - o WR Runs the route that was called and catches the ball
  - RB Takes the hand-off (right or left depending on where QB is standing), and does the correct footwork/agility drill down the ladder
  - QB Hands off 1-ball to the RB, rolls out, and throws the  $2^{nd}$  ball to the WR
- The WR & RB return the ball to the QB and get in the back of the opposite line
- QB continues until all players have gone once through both lines. Then switch QB
- You can move the RB and/or WR line to practice taking hand-offs and running routes on the opposite side.
- Continue as time permits

Route Options: Go, Post, Flag, Slat, Corner, Dig, Out, Angle In, Angle Out, Sluggo, Post Corner, Hitch, Comeback, Hitch and Go, Out and Up



## FLAG FOOTBALL T&T (AGES 7-12) ACTIVITY REFENCE GUIDE

